





C) SPORT

of the Champions



Live Web:

www.wsk.it

motorsport.com

**OKN – OKN Junior - Race Director's Event Notes** 


























### THE OFFICIALS DURING THE EVENT



Stewards of the event - Mr. Philippe Lackman

Technical Delegate

Mr. Giuseppe Nunziante

Mr. Mario Pacella

Race Control

Mr. Marco Carlino

Mr. Alessandro Ferrari



### **OKN – OKN Junior – Race Distance**

OKN Heats 14 Laps

Prefinal 16 Laps

Final 20 Laps

OKNJunior Heats 13 Laps

Prefinal 16 Laps

Final 16 Laps







# You must use <u>YOUR</u> Transponder during <u>each session!!</u>

(Practice, Warm up, Heats and Races)



### PRE GRID ENTRY

FIA KARTING -General Prescriptions-Art.2.19. Access to the "Pre-Grid" will end five (5) minutes before the time scheduled for the start of the Race. Any kart which has not taken its position on the "Pre-Grid" at that moment shall not be allowed to do so.





### **QUALIFYING PRACTICE SESSIONS**

In accordance to the timing,

1 Qualifying Practice session
is scheduled.

(06 MINUTES)

If a Driver stops in the Repairs Area or in the Servicing Park, it will be <u>final</u>. He/she shall not be allowed to start again.



The Race Director retains the right to suspend or stop any session - including with the use of the Red Flag - if one or more drivers are deemed to conduct themselves in an incorrect or dangerous manner which may also affect other drivers on the circuit.





### **GRID Exit**



White Line is the Limit for the start out of the Grid

### **RACE**

#### Art.2.19 Starting Grid – FIA Karting -General Prescriptions 2024



9b) If a Driver starts from the "Repair Area" after the intervention of a Mechanic, and If the Race Director believes no sufficient time to join the formation is available prior to the start being given, he will be authorized to do so only on the orders of the Race Director, and he will take the start from the back of the formation, following the start being given according to the starting procedure defined within this Article. Any driver starting from the "Repair Area" will be considered to be on the lead lap, assuming he/she is able to leave the "Repair Area" before the leader crosses the Start/Finish line for the completion of the first racing lap

9c) Should the Driver fail to leave the "Repair Area" to join the track within this time frame, he will only be allowed to attempt a restart within the completion of the second racing lap by the last – positioned Driver, after which no restart attempt will be allowed, and the driver will be scored as "DNS". Should the Driver be able to join the track under the provision of this Article, he will be scored as being a lap down on the leader

9d). The provisions of Article 2.19.9 c. of these General Prescriptions are applicable to all phases of the Competition, except for the Final Phase, in which a Driver will not be allowed to restart.



#### FIA KARTING - Art.2.14 General Safety

Pushers are not allowed to help Drivers once they have crossed the line established at the exit of the "Pre-Grid". This line is to be drawn at a distance of 15m minimum, from the first position pre-grid start box.

The Official in charge of the "Pre-Grid" may, at any time, intervene to stop a pusher from pushing a kart for safety reasons, such as incoming traffic." All karts of the "Group 2" and "Group 1" categories, as defined by the CIK-FIA Technical Regulations shall be subject to the following regulation:

- If the kart is to stop on track for any reason, the Driver shall only have a singular attempt to restart, after which the kart is to be moved in a safe location.

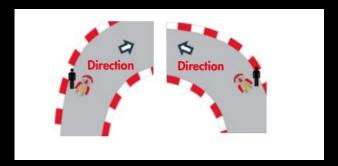
- In any case, the restart attempt must be done outside of the racing line, and must further respect the following principles:



 RESTART ATTEMPT ON A STRAIGHT SECTION: Push restart attempt to be done with the Driver physically positioned to the side of the kart that is OPPOSITE to the racing line.



RESTART ATTEMPT IN A TURN: Push restart attempt to be done with the Driver
physically positioned to the LEFT of the kart, for right-hand turns, and to the RIGHT of the
kart, for left hand turns.



Failure to comply with this rule will result in a penalty imposed by the Stewards, which may lead to the disqualification from the race where this rule was violated or any other penalties under Article 12.4 of the Code. This penalty is not subject to appeal



### **During Formation Lap**

•→ No stops

No zigzag driving behavior for warm up of tyres from the RED LINE to the Starting Area





During the formation lap it is forbidden to overtake another Driver under pain of a penalty inflicted by the Stewards (5 seconds or disqualification from the Heat)

**SAFETY REASON** - Tyre warming is only permitted if the entire width of the track is not used




# INFORMATION Sporting Regulation

•If a Driver starts from the Assembly Area after the intervention of a Mechanic, he will take the start from the back of the formation, irrispective of the number of the Formation Laps.

(FIA Karting - General Prescriptions)

( ACI Sporting Regulation RDSS – Norme Generali)



It's forbidden to overtake from Red Line to Starting Line –Yellow Line

## **STARTING PROCEDURE**







## **STARTING PROCEDURE**







### **START**

## STARTING PROCEDURE






Only when the lights are OFF you can move out of the lines














**START** 



### Time penalty-Starting procedure

For driving out of the start corridor before the lights have been switched off

- Penalty of 03 seconds for partly crossing the corridor
- Penalty of 05 seconds for completely fetting out of the corridor

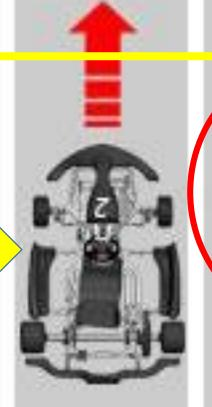





**OKN-OKN Junior** 


**Starting Line** 

N.2 Jump Start
Penalty 03 Sec or 10sec





# Additional Formation Lap










# REPAIR AREA IN





# REPAIR AREA OUT GRID Exit



White Line is the Limit for the start out of the Grid


# **NEUTRALISATION**

**DURING A HEAT / RACE** 



# NEUTRALISATION DURING A HEAT / RACE





ONE SINGLE LINE BEHIND THE LEADER
SLOW SPEED
NO OVERTAKE






YELLOW FLAG IMMOBILE

1 LAP TO RESTART



**GREEN FLAG**OVERTAKE AFTER CROSS THE FINISH LINE

### **RESTART**







## RED FLAG


With slow speed back to the Starting Area or Servicing Parc and STOP- Follow the indications



# FLAGS & INFORMATION







### **FRONT FAIRING**

The black flag with an orange disc will not be shown to a driver if his front fairing is no longer in the correct position.

If the judge of fact reports that the front fairing on one or more karts was no longer in the correct position when the "black and white chequered flag" was waved and the kart(s) concerned crossed the finish line, a time penalty of (03 seconds for OKN - OKN Junior) will be imposed on the driver(s) concerned.

This time penalty is not susceptible to appeal.

Front Fairing out of the correct position during the qualifying session drop of 2 grid positions in the starting grid.





### **NO PRIVATE ON BOARD CAMERA**






### **UNDER INVESTIGATION**

- If the driver no respect the Sporting Regulation
- If the driver have caused a collision
- If the driver no respect flag signalling
- If the driver no respect the Race Director's Event notes

# The Race Control show the panel **UNDER INVESTIGATION**



# •DURING PREFINAL & FINAL DRIVER LAPPED OR BEFORE LAPPED



166




### OVERTAKING IS FORBIDDEN IN THIS AREA – Yellow / Green





SHOWS ONLY
ONCE
AND THE DRIVER
MUST TO THE
REPAIR
IMMEDIATELY!







•In the case of a "WET RACE", the choice of tyres will be left to the appreciation of the Drivers; The Race Director reserving the right to use the Black Flag if the deems that a Driver's kart is fitted with the wrong set of tyres and that the Driver is too slow and dangerous for other Drivers. The use of "SLICK" tyres is therefore mandatory in any other case.







Only for the Final, starting grid on track Kart, Driver and Mechanic



We wish you a very good weekend